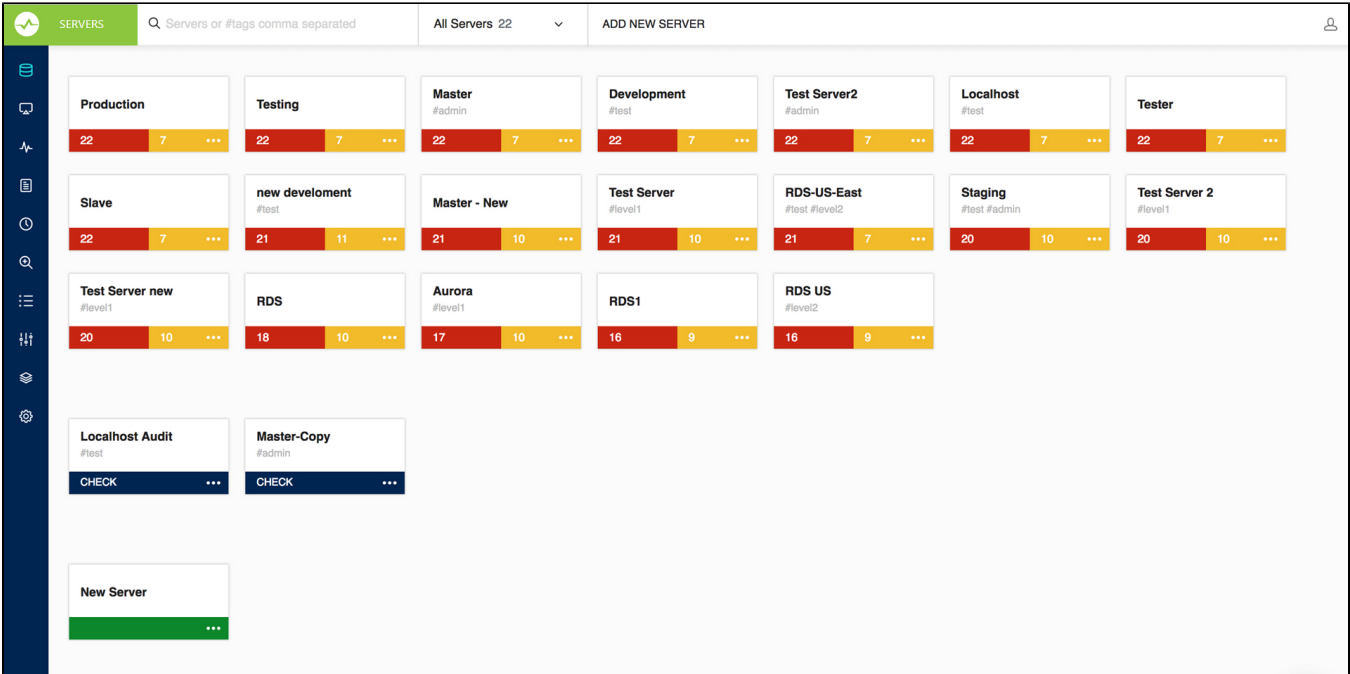


Servers

Servers provides an unified view of all the servers registered with SQL DM for MySQL. Users can view which servers are running at the optimum level and identify servers which require critical attention. The servers page allows you to add or delete a server as required.





With the All-New SQL DM for MySQL, you are to able to easily filter MySQL servers and find the details of your preferred server.

Server Block

The Server Block lets you identify the state of the MySQL server:

Status	Description	Server Block
Alerting	MySQL servers that has critical alerts and warnings.	<div><div>Slave - Ger #Replicas</div><div>166...</div></div> <div><div>Slave - US #Replicas</div><div>166...</div></div>
Disconnected	SQL DM for MySQL is unable to connect with the MySQL server.	<div><div>Tester-2 #level-2</div><div>CHECK...</div></div>

Stable	MySQL servers that do not have critical alerts and warnings.	 <div>Slave</div> <div>...</div>
Stopped	SQL DM for MySQL is not collecting data.	 <div>TEST</div> <div>START ...</div>

Server options

The server tab provides different options to the user to manage their registered MySQL servers. Users can edit, duplicate or delete MySQL server(s), command SQL DM for MySQL to stop the data collection for a particular server, rebuild database (please refer to [SQL DM for MySQL's Data Maintenance](#)), check disk info, analyze all the events, and run diagnosis reports.

SQL Diagnostic Manager for MySQL agentless and cost-effective performance monitoring for MySQL and MariaDB.

[IDERA](#) | [Products](#) | [Purchase](#) | [Support](#) | [Community](#) | [Resources](#) | [About Us](#) | [Legal](#)